





Digital education tools for

SECURITY RISK MANAGEMENT



ISO 31000 and Security Management PART I

Bert Bambach
Avans University of Applied Science



ISO 31000 and Security Management I

Objectives

- Knowing why the SECUREU project choose the ISO 31000 standard
- Understand what the ISO 31000 entails
- Why security students should know about the ISO 31000
- Insight how the ISO 31000 can be applied for Security Management
- Relation between the ISO 31000 and the SECUREU-project



Why the SECUREU project chose for the ISO 31000 standard

One of the important goals in this project is to acknowledge that Europe countries are addressing the same problems in different ways and that is fine. We don't always have to approach problems in the same way. This also applies to Security Management. More important is that we can understand and explain why problems are approached in a different way.

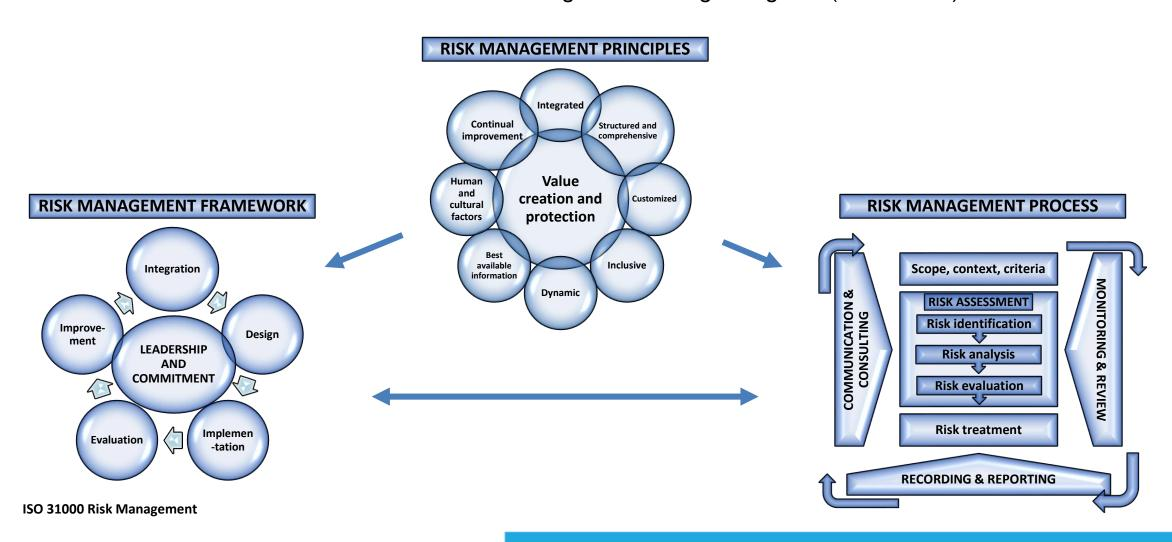
To be able to do so, a common sense is needed to explain where it deviates. The common sense we use in this project is the ISO 31000 Risk management. We do not create a new European standard but use an internationally accepted standard. So that we can speak the same language when it comes to Risk management as an instrument to support Security Management.

ISO 31000 and Security Management I



ISO 31000 Risk Management

Coordinated activities to direct and control an organization regarding risk (ISO 31000)



ISO 31000 and Security Management I



Why should security students know about the ISO 31000?

The ISO 31000 is an internationally acknowledged instrument that helps you:

- To work in a standardized way;
- To make it easier to explain how you work;

[not only internally but also to colleagues outside the organization - even if that differs from how other organizations perform the work]

- Roll out and manage measures in a standardized way;
- Unambiguous way of communication;

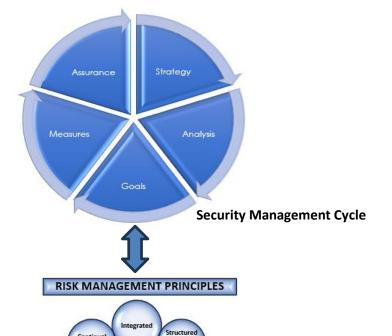
[everyone in the organization speaks the same language as they understand the building blocks of the ISO 31000]

 Easier to determine the desired level of work to be carried out using the ISO 31000 is a guideline.

How to apply the ISO 31000 to Security Management

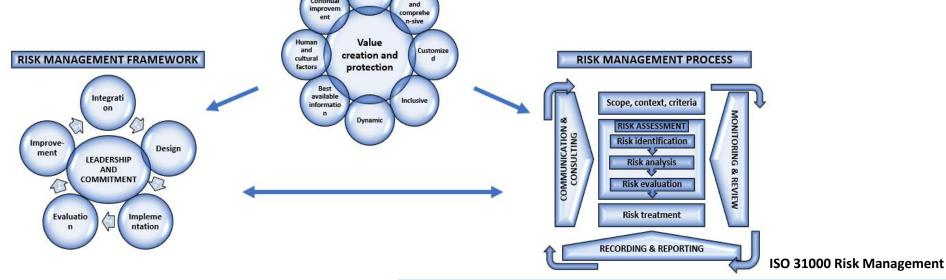


Security Risk Management
Coordinated activities to direct and
control an organization regarding
Security Risk Management



Always be able to explain:

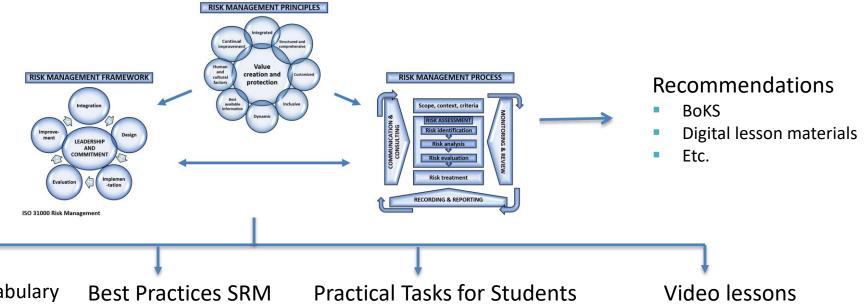
- Where do you start?
- Why you start there?
- What your approach is?
- Who will be your allies?



Relation between the ISO 31000 and the SECUREU-project



ISO 31000 Risk Management



Digital Security Management Vocabulary

'	video	IC.	330113
Introduction into cocurity		*	INTRODUCTION

English	Dutch	Latvian	Finnish	Lithuanian	Spanish	Norwegian
Accusation	Beschuldiging	Apsūdzība	syyte	Kaltinimas	Acusación	Anklage
Access control	Toegangsbeheer (niet: toegangscontrole	Pieejas kontrole	kulunvalvonta	Prieigos kontrolé	Control de acceso	Adgangskontroll
Adversary	Tegenstander	Pretinieks, Säncensis	vastapuoli	Priešininkas	Adversario	Motstander
Aftermath	Nasleep	Pēc notikuma. Sekas	jälkiseuraus, jälkivaikutus	Pasekmė	Secuelas	Kjølvannet
Applicable	Toepasselijk, toepasbaar	Piemērojams, Derīgs	soveltuva	Taikomas	Aplicable	Brukbar



) ISO 31000 STANDRD		Scope, context, criteria	
the ISO 31000 standard, n is of paramount in effective risk Communication plays a n all stages of the risk process, including risk assessment, treatment, g.	COMMUNICATION & CONSULTING	RISK ASSESSMENT Risk identification Risk analysis Risk evaluation	MONITORING & REVIEW
	8	Risk treatment	
	1	RECORDING & REPORTING	
		_	

identification, and monitoring

I came, it wa		•	er Shine 1
already there	-		LAND!
			A STORY
100			
			VAL

duction into security	INTRODUCTION INTO SECURITY
e, it was	UGIS ZAČS, Lecturer of Turiba University, Latvia
y there	This lesson will give you an introduction about security important to plan, asses and pay attention to security to organisation or company. In the video you will learn about stakes which organisations make when they think ab
	PRESENTATION





Thank you for watching!